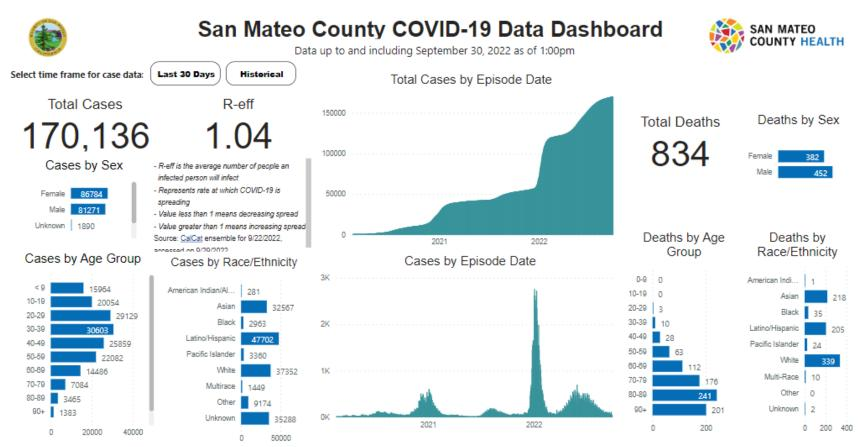
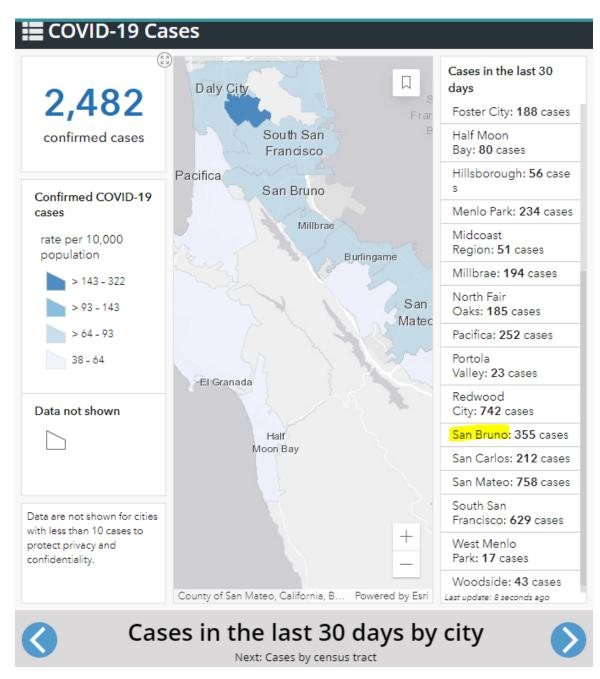
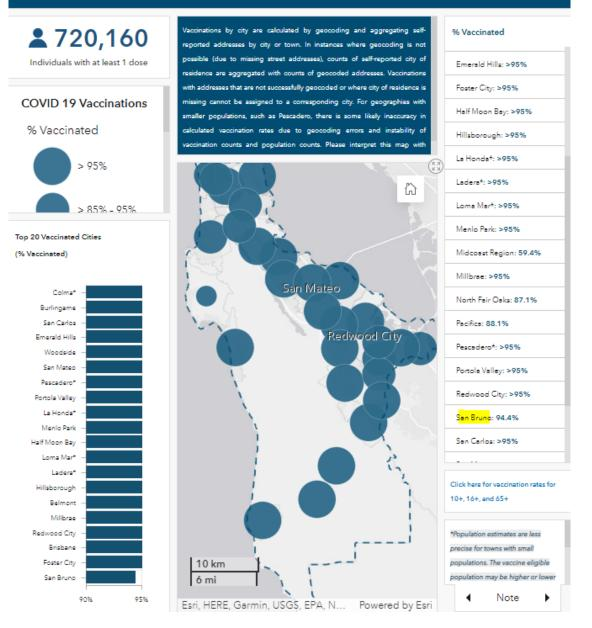
Source: <u>https://www.smchealth.org/data-dashboards</u> (Dashboard screen shots taken on 10/6/2022 @ 9:15 a.m.)



Because of limited testing capacity, the number of cases detected through testing represents only a small portion of the total number of likely cases in the County. COVID-19 data are reported as timely, accurately, and completely as we have available. Data are updated as we receive information that is more complete and will change over time as we learn more. Cases are lab-confirmed COVID-19 cases reported to San Mateo County Public Health by providers, commercial laboratories, and academic laboratories, including reporting results through the California Reportable Disease Information Exchange. A lab-confirmed case is defined as detection of SARS-CoV-2 RNA in a clinical specimen using a molecular amplification detection test. Cases are counted by episode date; episode date; episode date; befined as the earliest of: case symptom onset date, sample collection date, date of laboratory result, or date of death. Deaths reported in this dashboard include only San Mateo County residents; death data last updated September 29, 2022.



## COVID 19 Vaccinations of San Mateo County Reside...





County Population: 774,990 % Vaccinated: 93% % Series Completed: 86% %5+ years 1st Additional/Booster dose: 64% %50+ years 2nd Booster dose: 37% %65+ years 2nd Booster dose: 45% Date Administered

15,000

10,000

5,000

Jan 2021

Apr 2021

**Recipient Vaccination Status by Date** 

Jul 2021

Note: Vaccine Doses Administered by Date includes any doses administered to residents.





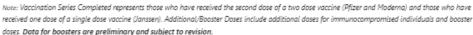


% Completed Vaccination Series of those with at least 1 dose



## Total Vaccine Doses Administered

2,011,681



Oct 2021

Jan 2022

Vaccinations administered as part of federal health care organizations or programs such as the Department of Veterans Affairs (VA) report to federal immunization systems, may not report into CAIR2, and may not be

included in vaccination numbers on the dashboard.

## Vaccinations for San Mateo County residents are reported to SMC Public Health via the California Immunization Registry (CAIR2). COVID-19 vaccine administration data are reported as timely, accurately, and completely as data become available. Previous data will change as new and updated data are received. Vaccine Doses Administered by Date Vaccines Administered By Vaccine Doses Administered Cumulative Vaccine Doses Administered KAISER PERMANENTE NCAL 2 000 000 1,500,000

Apr 2022

Jul 2022

Oct 2022

**COVID 19 Vaccinations of San Mateo County Residents** 

## CVS 255.678 WALGREEN CO 200.160 SAN MATEO COUNTY HEALTH 185,684 SUTTER / PAMF 111,645 1,000,000 STANFORD HOSPITALS AND CL... 93,445 OSITA HEALTH CLINIC 84,765 500,000 RITE AID 71.246 SAFEWAY, VONS, PAVILIONS 67,759 SAN MATEO MEDICAL CENTER 49.337 COMMUNITY VACCINATION C ... 40.563 KAISER NC - MOSCONE CENTE ... 36,427 DIGNITY HEALTH 30,883 RAVENSWOOD FAMILY HEALT ... 22.931 ZSFG - SF DEPT OF PUBLIC HE ... 20,176 COSTCO 16.348 CITY COLLEGE SAN FRANCISC ... 16,095 VACCINE CLINIC RWC 550 BR... 15,615 PMCA FAMLYMED IMM CLINI... 14,483

0 Vaccines Administered

200,000 400,000

353.074

